Decision Boundary for Discrete Bayesian Network Classifiers

Gherardo Varando Concha Bielza Pedro Larrañaga GHERARDO.VARANDO@UPM.ES
MCBIELZA@FI.UPM.ES
PEDRO.LARRANAGA@FI.UPM.ES

Departamento de Inteligencia Artificial Universidad Politécnica de Madrid Campus de Montegancedo, s/n 28660 Boadilla del Monte, Madrid, Spain

Editor: Max Chickering

Abstract

Bayesian network classifiers are a powerful machine learning tool. In order to evaluate the expressive power of these models, we compute families of polynomials that sign-represent decision functions induced by Bayesian network classifiers. We prove that those families are linear combinations of products of Lagrange basis polynomials. In absence of V-structures in the predictor sub-graph, we are also able to prove that this family of polynomials does indeed characterize the specific classifier considered. We then use this representation to bound the number of decision functions representable by Bayesian network classifiers with a given structure.

Keywords: Bayesian networks, supervised classification, decision boundary, polynomial threshold function, Lagrange basis

1. Introduction

One of the problems with any supervised classification model, and Bayesian network classifiers in particular, is to understand the limits of the expressive power of these models. The first rigorous result in this direction was reported by Minsky (1961), showing that the decision boundary in naive Bayes classifiers with binary predictors is a hyperplane. Since then several other researchers have addressed the problem. Peot (1996) reviewed Minsky's results about binary predictors and presented some extensions. He mainly discussed the case of naive Bayes with k-valued observations and observation-observation dependencies. He also reported an upper bound on the number of linearly separable dichotomies of the vertices of an n-dimensional cube, consequently bounding the number of decision functions that are representable by naive Bayes classifiers with binary predictors. Domingos and Pazzani (1997) studied the optimality of naive Bayes at length and pointed out that, even if the independence assumption among predictors is violated, naive Bayes could achieve optimality under 0-1 loss. Jaeger (2003) showed, for binary predictors that, classifier expressivity at different levels of complexity is characterized by separability with polynomials of different degrees. Ling and Zhang (2002) reported negative results for the expressive power of Bayesian networks; they proved that a Bayesian network where each node has at most kparents cannot represent any function containing (k+1)-XORs. Nakamura et al. (2005) studied the inner product space for Bayesian network classifiers with binary predictors, that is, the smallest Euclidean space that represents the induced concept class. They obtained upper and lower bounds on the dimension of the inner product space and they linked the dimension of the inner product space with the Vapnik-Chervonekis (VC) dimension (Vapnik and Chervonenkis, 1971). Yang and Wu (2012) studied the case of Bayesian networks with k-valued nodes. They computed the VC dimension for fully connected Bayesian networks and for Bayesian networks without V-structures. In both cases they showed that the VC dimension is equal to the dimension of the inner product space.

In this paper we try to generalize the above results within a unified framework. To do this we compute polynomial threshold functions for Bayesian network (BN) binary classifiers in order to express their decision boundaries. This research is restricted to BN classifiers where the binary class variable, C, has no parents and where the predictors are categorical. As usual, our results extend to non-binary classifiers considering an ensemble of binary classifiers. Polynomial threshold functions are a way to describe the decision boundary of a discrete classifier and are a generalization of the results of Minsky (1961) and Peot (1996). In absence of V-structures in the BN we prove that the obtained families of polynomial representing the induced decision functions form linear spaces that are representations of the inner product spaces. We are able to compute the dimensions of those linear spaces and thus of the inner product space extending the results of Nakamura et al. (2005) and Yang and Wu (2012).

In Section 2 we define the notation used and briefly describe Bayesian network classifiers. In Section 3 we define a polynomial representation of the Iverson bracket (Iverson, 1962) over a finite number of categorical variables and derive the representation of discrete probability functions and of conditional probability tables. We then investigate polynomial representations of decision functions induced by Bayesian network classifiers. We look at Bayesian network classifiers in ascending order of complexity: naive Bayes classifiers in Section 3.2, tree augmented naive Bayes classifiers in Section 3.3, Bayesian network-augmented naive Bayes classifiers in Section 3.4 and fully connected Bayesian network classifiers in Section 3.5. In Section 4 we analyse the expressive power of BAN classifiers. Finally we present our conclusions and suggest possible future works in Section 5.

2. Preliminaries

We will use bold letters, \mathbf{x} or \mathbf{k} , to represent elements of a product space, and letters with a subscript to represent the respective components, for example x_2 indicates the second component of \mathbf{x} . The capital letter P always refers to a probability, defined on an appropriate measure space, and capital letters X or X_1 , X_2 , X_i refer to random variables. For every function $f: \Omega \to \mathbb{R}$ and $\Omega_0 \subseteq \Omega$, we write $f_{|\Omega_0|}$ for the restriction of f over f0, that is, the function $f_{|\Omega_0|}: f$ 0 over f1 such that f2 for every f3 for every f3.

We consider a binary classification, that is, we are given a training set of labelled observations $\mathcal{T} = \{(\mathbf{x}^1, c^1), \dots, (\mathbf{x}^N, c^N)\}$, where $\mathbf{x}^i = (x_1^i, x_2^i, \dots, x_n^i) \in \Omega \subset \mathbb{R}^n$, with $|\Omega| < \infty$, and classes $c^i \in \{-1, +1\}$. We search for a classification algorithm (classifier) Φ that, once trained on the set \mathcal{T} , is able to classify every new instance $\mathbf{x} \in \Omega$ into one of the two classes -1 or +1. Every classifier induces a decision function $f_{\mathcal{T}}^{\Phi}: \Omega \to \{-1, +1\}$, where the classifier induces a decision function $f_{\mathcal{T}}^{\Phi}: \Omega \to \{-1, +1\}$, where the classifier induces a decision function $f_{\mathcal{T}}^{\Phi}: \Omega \to \{-1, +1\}$, where the classifier induces a decision function $f_{\mathcal{T}}^{\Phi}: \Omega \to \{-1, +1\}$, where the classifier induces a decision function $f_{\mathcal{T}}^{\Phi}: \Omega \to \{-1, +1\}$, where the classifier induces a decision function $f_{\mathcal{T}}^{\Phi}: \Omega \to \{-1, +1\}$, where $f_{\mathcal{T}}^{\Phi}: \Omega \to \{-1, +1\}$ is a decision function $f_{\mathcal{T}}^{\Phi}: \Omega \to \{-1, +1\}$.

sifier Φ will classify each new instance \mathbf{x} to class a if $f_{\mathcal{T}}^{\Phi}(\mathbf{x}) = a$. We drop the subscript \mathcal{T} since we are not interested in the relationship to the training set.

In this paper we focus on Bayes classifiers, probabilistic classifiers which learn from the training set \mathcal{T} a joint probability $P(\mathbf{X}, C)$ and classify each new instance $\mathbf{x} = (x_1, x_2, \dots, x_n)$ in the most probable a posteriori class (MAP), that is,

$$f^{\Phi}(\mathbf{x}) = \arg\max_{c} P(C = c | \mathbf{X} = \mathbf{x}) = \arg\max_{c} P(\mathbf{X} = \mathbf{x}, C = c).$$

BN classifiers (Bielza and Larrañaga, 2014) are Bayesian classifiers that factorize the joint probability distribution according to a Bayesian network. They range from the simplest naive Bayes classifier (Figure 1), where the predictor variables are assumed to be conditionally independent given the class variable, to the unrestricted Bayesian classifier, where a general form of Bayesian network (Pearl, 1988) is permitted. We will study only Bayesian network augmented naive Bayes classifiers, that is, we will consider the class C as a root node parent of every predictor variable. Once the structure of the Bayesian network is fixed, we need to estimate the parameters of the probability distribution. Thanks to the factorization implied by the Bayesian network structure we just estimate the conditional probability distributions of every variable given its parents, that is we have to estimate $P(X_i = x_i | \mathbf{X}_{\mathbf{pa}(i)} = \mathbf{x}_{\mathbf{pa}(i)})$, where $\mathbf{X}_{\mathbf{pa}(i)}$ stands for the vector of the parents of X_i . In the discrete case this is reduced to the estimation of conditional probability tables. They could be estimated in several ways, but the straightforward approach using the maximum likelihood estimators (MLE), which are the relative frequencies, could lead to some conditional probabilities equal to zero. A Bayesian approach, such as the Laplace estimator or more generally Dirichlet-prior estimation of the parameters, will avoid this drawback. Because of this observation we will assume from now on that all parameters learned will be different from zero, that is, all the probabilities are positive.

To describe the complexity of decision functions we use the concept of threshold functions.

Definition 1 Given a decision function $f: \Omega \to \{-1, +1\}$, where $\Omega \subset \mathbb{R}^n$, $|\Omega| < \infty$ and $r: \mathbb{R}^n \mapsto \mathbb{R}$ a polynomial we say that r sign-represents f or that f is computed by a polynomial threshold function, if

$$f(\mathbf{x}) = sgn(r(\mathbf{x}))$$
 for every $\mathbf{x} \in \Omega$.

Moreover, given a set of polynomials \mathcal{P} , we denote by $sgn(\mathcal{P})$ the set of decision functions that are sign-representable by polynomials in \mathcal{P} and by $\{-1,+1\}^{\Omega}$ the set of all the $2^{|\Omega|}$ decision functions over Ω . Polynomial threshold functions are mainly studied in the theory of Boolean functions, functions $g: \{-1,+1\}^n \to \{-1,+1\}$ (O'Donnell and Servedio, 2010; Wang and Williams, 1991). A particular case is the linear threshold function, that is, when the degree of the polynomial that sign-represents the decision function is equal to one. Observe that different polynomials can sign-represent the same decision function, and not every polynomial sign-represents a decision function. In general we have that a polynomial $r(\mathbf{x})$ sign-represents a decision function over Ω if and only if $r(\mathbf{x}) \neq 0$ for every $\mathbf{x} \in \Omega$.

Example 1 Consider $\Omega = \Omega_1 \times \Omega_2$, with $\Omega_1 = \{0, 2, 4\}$ and $\Omega_2 = \{0, 1\}$, and a decision function $f: \Omega \to \{-1, +1\}$ such that

$$f(x_1, x_2) = \begin{cases} -1 & if (x_1, x_2) \in \{(0, 0), (2, 0), (4, 1)\} \\ +1 & if (x_1, x_2) \in \{(0, 1), (2, 1), (4, 0)\}. \end{cases}$$

If we define polynomials

$$r(x_1, x_2) = -2x_1x_2 + x_1 + 6x_2 - 3$$

$$q(x_1, x_2) = -2x_1^2x_2 + x_1^2 + 16x_2 - 8$$

we have $sgn(r(x_1, x_2)) = sgn(q(x_1, x_2)) = f(x_1, x_2)$ for every $(x_1, x_2) \in \Omega$, with $r \neq q$, thus both polynomials sign-represent f.

If we consider a polynomial $s(x_1, x_2) = x_1^3 + x_2 - 8$, we have that s(2, 0) = 0 and thus $s(x_1, x_2)$ cannot sign-represent any decision function over Ω .

3. Polynomial Threshold Functions for Bayesian Network Classifiers

We develop a method to easily compute polynomial threshold functions for Bayesian network classifiers. This method is an extension of the well-known results on the decision boundary of naive Bayes classifiers (Minsky, 1961; Peot, 1996). The method is based on the polynomial interpolation of discrete probability functions or equivalently their logarithms. Pistone et al. (2001) give a more formal and general description of this subject, also addressing applications to Bayesian networks. We will develop this method directly using Lagrange basis polynomials.

3.1 Lagrange Interpolation of Discrete Probability

The proofs of the results on the decision boundary in naive Bayes classifiers are based on a representation of the categorical distribution over two values $\{0,1\}$ in an exponential form, $P(X=x)=p^x(1-p)^{1-x}$, with $x\in\{0,1\}$ and $p\in(0,1)$. We aim to reproduce the same representation for a categorical variable $X\in\Lambda=\{\xi^1,\xi^2,\ldots,\xi^m\}\subset\mathbb{R}$, where the values of variable X are indicated as ξ^j with j as upper index. We consider $\{p(1),\ldots,p(m)\}$ such that $\sum_{j=1}^m p(j)=1$ and, using the Iverson bracket (Iverson, 1962), we write

$$P(X = x) = \prod_{j=1}^{m} p(j)^{[x=\xi^{j}]}.$$
 (1)

If $X \in \{0,1\}$ we could represent [x=0] as 1-x and [x=1] as x. If we consider a categorical variable, $X \in \Lambda = \{\xi^1, \xi^2, \dots, \xi^m\} \subset \mathbb{R}$, we need to find m polynomials $\left\{\ell_j^{\Lambda}\right\}_{j=1}^m$ such that

$$\ell_j^{\Lambda}(\xi^j) = 1,$$

and

$$\ell_j^{\Lambda}(\xi^k) = 0$$
 for every $k \neq j$.

We easily see that such polynomials exist and have the following form:

$$\ell_j^{\Lambda}(x) = \prod_{k \neq j} \frac{(x - \xi^k)}{(\xi^j - \xi^k)}.$$
 (2)

The polynomials defined in Equation (2) are the Lagrange basis polynomials (Abramowitz and Stegun, 1964; Jeffreys and Jeffreys, 1999) over the points in Λ . These polynomials are m linearly independent polynomials of degree m-1, and so they form a basis of polynomials in one variable whose degree is at most m-1. We summarize some properties of these polynomials in the following lemma.

Lemma 2 Let $\Omega_i = \{\xi_i^1, \xi_i^2, \dots, \xi_i^{m_i}\} \subset \mathbb{R}$, for $i = 1, \dots, n$. For every i define the Lagrange basis, $\{\ell_j^{\Omega_i}(x_i)\}$, over Ω_i as in Equation (2). Then we have

- 1. For every i = 1, ..., n, $\left\{\ell_j^{\Omega_i}(x_i)\right\}_{j=1}^{m_i}$ form a basis of the space of polynomials in x_i of degree $|\Omega_i| 1$.
- 2. $\sum_{j_{i_1}=1}^{m_{i_1}} \sum_{j_{i_2}=1}^{m_{i_2}} \cdots \sum_{j_{i_l}=1}^{m_{i_l}} \prod_{s \in I} \ell_{j_s}^{\Omega_s}(x_s) = \prod_{i \in I} \sum_{j_i=1}^{m_i} \ell_{j_i}^{\Omega_i}(x_i) = 1$, for every $\mathbf{x} \in \mathbb{R}^I$ and for all $I = \{i_1, \dots, i_l\} \subseteq \{1, \dots, n\}$.
- 3. $\prod_{i \in I} \ell_{j_i}^{\Omega_i}(x_i) = [x_i = \xi_i^{j_i} \ \forall i \in I], \text{ for every } I \subseteq \{1, \dots, n\}, \text{ for all } \{j_i\}_{i \in I} \text{ such that } 1 \leq j_i \leq m_i, \text{ and for every } \mathbf{x} \in \times_{i \in I} \Omega_i.$
- 4. $\sum_{j_{i_1}=1}^{m_{i_1}} \sum_{j_{i_2}=1}^{m_{i_2}} \cdots \sum_{j_{i_p}=1}^{m_{i_p}} \prod_{s \in I} \ell_{j_s}^{\Omega_s}(x_s) = \prod_{i \in I \setminus J} \ell_{j_i}^{\Omega_i}(x_i)$, for every $\mathbf{x} \in \mathbb{R}^I$ and for all $J = \{i_1, \dots, i_p\} \subset I \subseteq \{1, \dots, n\}$.

Proof The proof of the above lemma is trivial, and we just outline some points. Point 1 follows from the linear independences of the Lagrange basis polynomials. To prove point 2, we have merely to observe that, since $\left\{\ell_j^{\Omega_i}\right\}_{j=1}^{m_i}$ is a basis, we have that the polynomial constant

1 admits a unique representation in the considered basis, in particular $1 = \sum_{j=1}^{m_i} \ell_j^{\Omega_i}(x_i)$. Point 3 follows trivially by substitution. To prove point 4 we apply point 2 as follows,

$$\sum_{j_{i_1}=1}^{m_{i_1}} \sum_{j_{i_2}=1}^{m_{i_2}} \cdots \sum_{j_{i_p}=1}^{m_{i_p}} \prod_{s \in I} \ell_{j_s}^{\Omega_s}(x_s) = \underbrace{\left(\sum_{j_{i_1}=1}^{m_{i_1}} \sum_{j_{i_2}=1}^{m_{i_2}} \cdots \sum_{j_{i_p}=1}^{m_{i_p}} \prod_{s \in J} \ell_{j_s}^{\Omega_s}(x_s)\right)}_{= 1} \prod_{i \in I \setminus J} \ell_{j_i}^{\Omega_i}(x_i) = \prod_{i \in I \setminus J} \ell_{j_i}^{\Omega_i}(x_i).$$

If we are given a categorical random variable X over $\Lambda = \{\xi^1, \dots, \xi^m\}$ whose probability mass function is P, we are able to rewrite Equation (1) using the Lagrange basis, as

$$P(X = x) = \prod_{j=1}^{m} p(j)^{[x=\xi^{j}]} = \prod_{j=1}^{m} p(j)^{\ell_{j}^{\Lambda}(x)},$$
(3)

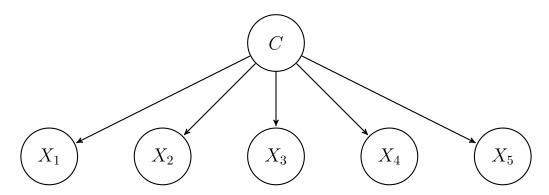


Figure 1: Naive Bayes classifier structure with five predictor variables

where $p(j) = P(X = \xi^j)$ are the values of the probability mass function over Λ . Equation (3) is a consequence of the identity $[x = \xi^j] = \ell_j^{\Lambda}(x)$ which derives from point 3 of Lemma 2 considering |I| = 1. More generally, we consider a set of random variables $\{X_1, X_2, \ldots, X_n\}$ such that, for every $i = 1, \ldots, n$, the variable $X_i \in \Omega_i = \{\xi_i^1, \xi_i^2, \ldots, \xi_i^{m_i}\}$. If we are given a conditional probability table that represents the probability function $P(X_1 = x_1 | X_2 = x_2, \ldots, X_n = x_n)$, we can use the Iverson bracket over n variables x_1, \ldots, x_n to describe the conditional distribution of X_1 given X_2, \ldots, X_n ,

$$P(X_1 = x_1 | X_2 = x_2, \dots, X_n = x_n) = \prod_{(j_1, \dots, j_n)} p(j_1 | j_2, \dots, j_n)^{[x_i = \xi_i^{j_i} \ \forall i = 1, \dots, n]},$$

where $p(j_1|j_2,\ldots,j_n)=P(X_1=\xi_1^{j_1}|X_2=\xi_2^{j_2},\ldots,X_n=\xi_n^{j_n})$ are the values of the conditional probability table. Now using point 3 of Lemma 2 with $I=\{1,\ldots,n\}$, we get

$$P(X_1 = x_1 | X_2 = x_2, \dots, X_n = x_n) = \prod_{(j_1, \dots, j_n)} p(j_1 | j_2, \dots, j_n)^{\prod_{i=1}^m \ell_{j_i}^{\Omega_i}(x_i)}.$$
 (4)

3.2 Naive Bayes

We consider a naive Bayes classifier (NB) (Figure 1) where the predictor variables $X_i \in \Omega_i$ are conditionally independent given the class variable C. The joint probability distribution factorizes as follows:

$$P(C = c, X_1 = x_1, X_2 = x_2, \dots, X_n = x_n) = P(C = c) \prod_{i=1}^n P(X_i = x_i | C = c).$$
 (5)

If the predictor variables are binary, Minsky (1961) proved that the decision boundaries are hyperplanes. For categorical predictors, the scenario is much more complicated as shown in Figure 2.

Theorem 3 A decision function f for a binary classification problem over n categorical variables $X_i \in \Omega_i = \{\xi_i^1, \ldots, \xi_i^{m_i}\}$, with $|\Omega_i| = m_i$, is sign-represented by a polynomial of the form $\sum_{i=1}^n \left(\sum_{j=1}^{m_i} \alpha_i(j) \ell_j^{\Omega_i}(x_i)\right)$ if and only if there exists a naive Bayes classifier, with probability tables without zeros entries, that induces f, where $\ell_j^{\Omega_i}$ are the Lagrange basis over Ω_i .

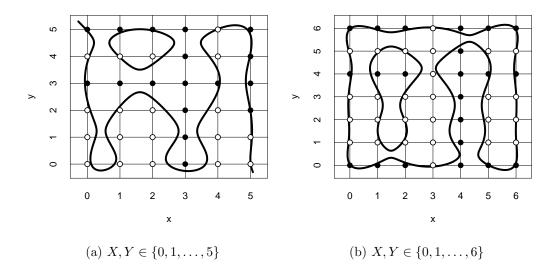


Figure 2: Decision boundary for two example, (a) and (b), of naive Bayes classifiers with two categorical variables X, Y. Boundaries are computed as location of zeroes of polynomials built as in Theorem 3

Proof We consider a naive Bayes classifier as in Figure 1. For every i = 1, ..., n the variable X_i takes values over $\Omega_i = \{\xi_i^1, ..., \xi_i^{m_i}\}$, a subset of \mathbb{R} of cardinality m_i . Thanks to Equation (3), we can express, for every value c of the class, the conditional probability $P(X_i|C)$ as

$$P(X_i = x_i | C = c) = \prod_{j=1}^{m_i} p_i(j|c)^{\ell_j^{\Omega_i}(x_i)},$$

where $p_i(j|c) = P(X_i = \xi_i^j | C = c)$. If we define $a_i(j|c) = \ln(p_i(j|c))$, and assuming that $p_i(j|c) > 0$, we have that

$$P(X_i = x_i | C = c) = \exp\left(\sum_{j=1}^{m_i} a_i(j|c)\ell_j^{\Omega_i}(x_i)\right).$$

$$(6)$$

Using this representation we easily find the decision function for NB with arbitrary discrete predictor variables. Setting $a = \ln(P(C = +1))$ and $b = \ln(P(C = -1))$, we have that a new instance $\mathbf{x} = (x_1, \dots, x_n)$ will be classified as C = +1 if

$$P(X_1 = x_1, \dots, X_n = x_n, C = +1) > P(X_1 = x_1, \dots, X_n = x_n, C = -1).$$

Using Equations (5) and (6) we have that the previous inequality could be rewritten as

$$\exp\left(a + \sum_{i=1}^{n} \left(\sum_{j=1}^{m_i} a_i(j|+1)\ell_j^{\Omega_i}(x_i)\right)\right) > \exp\left(b + \sum_{i=1}^{n} \left(\sum_{j=1}^{m_i} a_i(j|-1)\ell_j^{\Omega_i}(x_i)\right)\right),$$

so the decision function for a naive Bayes classifier is

$$f^{NB}(\mathbf{x}) = sgn\left(a - b + \sum_{i=1}^{n} \left(\sum_{j=1}^{m_i} \alpha_i'(j)\ell_j^{\Omega_i}(x_i)\right)\right),\tag{7}$$

where $\alpha'_i(j) = a_i(j|+1) - a_i(j|-1) = \ln\left(\frac{P(X_i = \xi_i^j|C=+1)}{P(X_i = \xi_i^j|C=-1)}\right)$. We see from Equation (7) that the decision function is sign-represented by a polynomial that admits the representation $\sum_{i=1}^n \left(\sum_{j=1}^{m_i} \alpha_i(j) \ell_j^{\Omega_i}(x_i)\right)$. In fact we have that the $a-b = \ln\left(\frac{P(C=+1)}{P(C=-1)}\right)$ term could be included in the summation using Lemma 2, for example with the following choice of coefficient,

$$\alpha_i(j) = \ln\left(\frac{P(X_i = \xi_i^j | C = +1)}{P(X_i = \xi_i^j | C = -1)}\right) + k_i \ln\left(\frac{P(C = +1)}{P(C = -1)}\right),\tag{8}$$

where $\sum_{i=1}^{n} k_i = 1$. We have proved the *if* part of the theorem.

To prove the *only if* we have just to observe that choosing the conditional probabilities for the predictor variables given the class, $P(X_i = \xi_i^j | C = c)$, the probability mass for the class P(C = +1) = 1 - P(C = -1), and the values of $\{k_i\}_{i=1}^n$ we are able to adjust the coefficients $\alpha_i(j)$ in (8) to any possible values in \mathbb{R} . For example the following choices are sufficient

$$P(X_{i} = \xi_{i}^{j} | C = -1) = \frac{1}{m_{i}} \quad \forall i = 1, \dots, n \text{ and } j = 1, \dots, m_{i},$$

$$P(X_{i} = \xi_{i}^{j} | C = +1) = \frac{e^{\alpha_{i}(j)}}{\sum_{j=1}^{m_{i}} e^{\alpha_{i}(j)}} \quad \forall i = 1, \dots, n \text{ and } j = 1, \dots, m_{i},$$

$$k_{i} = \frac{\ln\left(\frac{1}{m_{i}}\sum_{j=1}^{m_{i}} e^{\alpha_{i}(j)}\right)}{\sum_{i=1}^{n} \ln\left(\frac{1}{m_{i}}\sum_{j=1}^{m_{i}} e^{\alpha_{i}(j)}\right)} \quad \forall i = 1, \dots, n,$$

$$\ln\left(\frac{P(C = +1)}{P(C = -1)}\right) = \sum_{i=1}^{n} \ln\left(\frac{1}{m_{i}}\sum_{j=1}^{m_{i}} e^{\alpha_{i}(j)}\right).$$

As a result of Theorem 3 we have that a naive Bayes classifier could represent every decision function which is sign-representable by a polynomial of the family

$$\left\{ r(\mathbf{x}) = \sum_{i=1}^{n} \left(\sum_{j=1}^{m_i} \alpha_i(j) \ell_j^{\Omega_i}(x_i) \right), \, \alpha_i(j) \in \mathbb{R} \right\}.$$

Only if we fix the prior probability over the class C are there restrictions on the coefficients $\alpha_i(j)$.

Corollary 4 Let f be a decision function for a binary classification problem with n categorical predictor variables $X_i \in \Omega_i = \{\xi_i^1, \dots, \xi_i^{m_i}\} \subset \mathbb{R}$. The following sentences are equivalent:

X_1	C = -1	C = +1
0	0.3	0.3
1	0.1	0.2
2	0.4	0.1
3	0.1	0.2
4	0.1	0.2

X_2	C = -1	C = +1
0	0.2	0.4
1	0.1	0.2
2	0.7	0.4

Table 1: Conditional Probability Tables in Example 2

- i) f is sign-represented by a polynomial of the form $\sum_{i=1}^{n} \left(\sum_{j=1}^{m_i} \alpha_i(j) \ell_j^{\Omega_i}(x_i) \right)$ with $\alpha_i(j)$ such that for every $i = 1, \ldots, n$, there exists $j_{i,1}$ and $j_{i,2}$ such that $\alpha_i(j_{i,1}) < 0$ and $\alpha_i(j_{i,2}) > 0$ or alternatively $e^{\alpha_i(j)} = 1$ for every $j = 1, \ldots, m_i$.
- ii) There exists a naive Bayes classifier, with probability tables without zeros entries, that induces f, with uniform prior probability over the class C.

Proof The corollary follows from (8) in proof of Theorem 3, it is easy to show that the two conditions are equivalent.

As we can see, the coefficients $\alpha_i(j)$ are related to the probability model underlying the problem, and are usually estimated from the training set but they do not generally assure the minimization of classification errors. An interesting model to deal with this problem is the weighted naive Bayes classifier (Webb and Pazzani, 1998; Hall, 2007). Weights are introduced in the probability factorization,

$$P(C = c | \mathbf{X} = \mathbf{x}) \propto w_c P(C = c) \prod_{i=1}^{n} [P(X_i = x_i | C = c)]^{w_i},$$

and thus the decision function has the same form as in (7), but with modified coefficients

$$\alpha_i(j) = w_i \ln \frac{P(X_i = j | C = +1)}{P(X_i = j | C = -1)}.$$

Note that introducing the weights in the model does not change the form of the polynomial sign-representing the decision functions, so it does not improve the expressive power of the model. Even so, using the weighted model it is possible to search for polynomials that minimize the misclassification and improve accuracy (Zaidi et al., 2013). As future research it may be of some interest to study how to search polynomials to directly minimize the misclassification error and how this reflects on the implicitly defined NB classifier.

Example 2 We consider a naive Bayes classifier with two predictor variables $X_1 \in \Omega_1 = \{0, 1, 2, 3, 4\}$ and $X_2 \in \Omega_2 = \{0, 1, 2\}$. We have a uniform prior probability over the class C, that is, P(C = -1) = P(C = +1) = 0.5, and we consider the conditional probability tables for X_1 and X_2 given in Table 1. We can directly build the polynomial threshold functions $r(x_1, x_2)$ that sign-represent the decision function induced by this classifier. The related

$$\begin{array}{|c|c|c|c|}\hline \alpha_1(0) = \ln \frac{0.3}{0.3} = 0 & \alpha_2(0) = \ln \frac{0.4}{0.2} = \ln 2 \\ \hline \alpha_1(1) = \ln \frac{0.2}{0.1} = \ln 2 & \alpha_2(1) = \ln \frac{0.2}{0.1} = \ln 2 \\ \hline \alpha_1(2) = \ln \frac{0.1}{0.4} = -\ln 4 & \alpha_2(2) = \ln \frac{0.4}{0.7} = -\ln \frac{7}{4} \\ \hline \alpha_1(3) = \ln \frac{0.2}{0.1} = \ln 2 \\ \hline \alpha_1(4) = \ln \frac{0.2}{0.1} = \ln 2 \end{array}$$

Table 2: Coefficients computations of polynomial (9)

coefficients are $\alpha_1(j) = \ln \frac{P(X_1 = j | C = +1)}{P(X_1 = j | C = -1)}$ and $\alpha_2(j) = \ln \frac{P(X_2 = j | C = +1)}{P(X_2 = j | C = -1)}$, and the polynomial $r(x_1, x_2)$ is

$$r(x_1, x_2) = \sum_{j=0}^{4} \alpha_1(j) \ell_j^{\Omega_1}(x_1) + \sum_{j=0}^{2} \alpha_2(j) \ell_j^{\Omega_2}(x_2).$$
 (9)

The computations of the coefficients are shown in Table 2. We have that the polynomial threshold function in Equation (9), expressed with the Lagrange basis, is

$$r(x_1, x_2) = \frac{x_1(x_1 - 2)(x_1 - 3)(x_1 - 4)}{-6} \ln 2 - \frac{x_1(x_1 - 1)(x_1 - 3)(x_1 - 4)}{4} \ln 4 + \frac{x_1(x_1 - 1)(x_1 - 2)(x_1 - 4)}{-6} \ln 2 + \frac{x_1(x_1 - 1)(x_1 - 2)(x_1 - 3)}{24} \ln 2 + \frac{(x_2 - 1)(x_2 - 2)}{2} \ln 2 + \frac{x_2(x_2 - 2)}{-1} \ln 2 - \frac{x_2(x_2 - 1)}{2} \ln \frac{7}{4}.$$

We observe that the above polynomial satisfies the condition of Corollary 4, as it should because the prior probability over C is uniform. Figure 3 shows the decision boundary induced by $r(x_1, x_2)$.

3.3 Tree Augmented Naive Bayes

We now consider a tree augmented naive Bayes (TAN) classifier (Friedman et al., 1997) as shown in Figure 4. In this model, a predictor variable $X_i \in \Omega_i = \{\xi_i^1, \dots, \xi_i^{m_i}\}$ is allowed to have at most two parents, the class C and an other variable, $X_{pa(i)} \in \Omega_{pa(i)}$. The joint probability distribution of $(C, X_1, X_2, \dots, X_n)$ over $\{-1, +1\} \times \Omega_1 \times \dots \times \Omega_n$ can be factorized according to the Bayesian network theory as

$$P(C=c)\prod_{i=1}^{n}P(X_{i}=x_{i}|C=c,X_{pa(i)}=x_{pa(i)}).$$
(10)

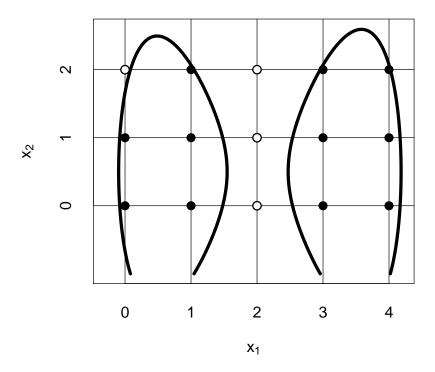


Figure 3: Decision boundary for the naive Bayes structure of Example 2

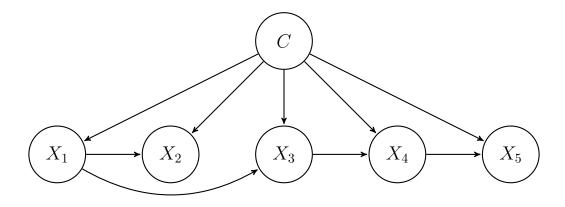


Figure 4: Tree augmented naive Bayes classifier structure with five predictor variables

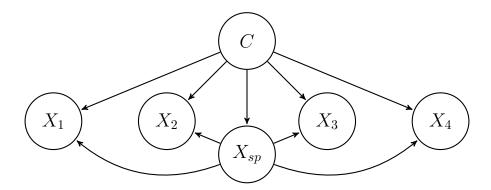


Figure 5: SPODE Bayes classifier structure with five predictor variables

We can write down a similar representation to the NB case. For each i = 1, ..., n, we apply Equation (4) and obtain

$$P\left(X_{i} = x_{i} | C = c, X_{pa(i)} = x_{pa(i)}\right) = \prod_{j=1}^{m_{i}} \prod_{k=1}^{m_{pa(i)}} p_{i}(j | c, k)^{\left(\ell_{k}^{\Omega_{pa(i)}}(x_{pa(i)})\ell_{j}^{\Omega_{i}}(x_{i})\right)}.$$
 (11)

We can now prove, combining Equations (10) and (11), a result similar to the NB case.

Lemma 5 If f^{TAN} is the decision function induced by a TAN for a binary classification problem with n categorical predictor variables $\{X_i \in \Omega_i\}_{i=1}^n$ and with probability tables without zeros entries, then there exists a polynomial, of the form

$$\sum_{i=1}^{n} \sum_{j=1}^{m_i} \ell_j^{\Omega_i}(x_i) \sum_{k=1}^{m_{pa(i)}} \beta_i(j|k) \ell_k^{\Omega_{pa(i)}}(x_{pa(i)}),$$

that sign-represents f^{TAN} , where we consider $\sum_{k=1}^{m_{pa(i)}} \beta_i(j|k) \ell_k^{\Omega_{pa(i)}}(x_{pa(i)}) = \beta_i(j)$ when $\Omega_{pa(i)} = \emptyset$, that is, when class C is the only parent of a node (the root node of the tree).

Proof The proof is a straightforward computation of the logarithm of Equation (10) using Equation (11) and the definition $\beta_i(j|k) = \ln\left(\frac{p_i(j|+1,k)}{p_i(j|-1,k)}\right)$. The term corresponding to the probability over the class $\ln\left(\frac{P(C=+1)}{P(C=-1)}\right)$ could be made vanishing into the coefficients of the root node X_t of the tree, using point 2 of Lemma 2 with $I = \{t\}$, with the following choice of coefficients

$$\beta_t(j) = \ln \left(\frac{p_i(j|+1)}{p_i(j|-1)} \right) + \ln \left(\frac{P(C=+1)}{P(C=-1)} \right).$$

A particular case of TAN is the *SuperParent-One-Dependence Estimator* (SPODE) (Keogh and Pazzani, 2002), where all the predictors depend on the same predictor (superparent) (Figure 5). The joint distribution factorizes as follows:

$$P(C = c) P(X_{sp} = x_{sp} | C = c) \prod_{i \neq sp} P(X_i = x_i | C = c, X_{sp} = x_{sp}),$$

where X_{sp} stands for the superparent node. In this case, the representation of Lemma 5 reduces to

$$f^{SPODE}(\mathbf{x}) = sgn\left(\sum_{i \neq sp} \sum_{j=1}^{m_i} \ell_j^{\Omega_i}(x_i) \sum_{k=1}^{m_{sp}} \beta_i(j|k) \ell_k^{\Omega_{sp}}(x_{sp})\right), \tag{12}$$

where f^{SPODE} is the induced decision function. If we fix the superparent node, we have a stronger characterization of the induced decision functions, the analogue of Theorem 3.

Theorem 6 A decision function for a binary classification problem over categorical predictor variables is sign-represented by a polynomial of the form

$$\sum_{i \neq sp} \sum_{j=1}^{m_i} \ell_j^{\Omega_i}(x_i) \sum_{k=1}^{m_{sp}} \beta_i(j|k) \ell_k^{\Omega_{sp}}(x_{sp}),$$

if and only if it is induced by a SPODE classifier with X_{sp} as the superparent node and with probability tables without zeros entries.

Proof The *if* part of the theorem is precisely Equation (12). To prove the *only if* part we repeat a similar argument as in Theorem 3. We observe (Lemma 2, point 4, with $J = \{i\}$ and $I = \{i, sp\}$) that for every $i \neq sp$,

$$\ell_k^{\Omega_{sp}}(x_{sp}) = \sum_{i=1}^{m_i} \ell_j^{\Omega_i}(x_i) \ell_k^{\Omega_{sp}}(x_{sp}),$$

and so the coefficient $\beta_i(j|k)$ could be seen as

$$\beta_i(j|k) = \ln\left(\frac{P(X_i = j|X_{sp} = k, C = +1)}{P(X_i = j|X_{sp} = k, C = -1)}\right) + \alpha_i(k),$$

where $\sum_{i\neq sp} \alpha_i(k) = \ln\left(\frac{P(X_{sp}=\xi_{sp}^k|C=+1)}{P(X_{sp}=\xi_{sp}^k|C=-1)}\right) + \alpha$ and $\alpha = \ln\left(\frac{P(C=+1)}{P(C=-1)}\right)$. Then adjusting $\alpha_i(k)$ and α properly we can find a SPODE model, that is, probability distributions over the predictors and the class that induces

$$f = sgn\left(\sum_{i \neq sp} \sum_{j=1}^{m_i} \ell_j^{\Omega_i}(x_i) \sum_{k=1}^{m_{sp}} \beta_i(j|k) \ell_k^{\Omega_{sp}}(x_{sp})\right),\,$$

for every $\beta_i(j|k) \in \mathbb{R}$.

Remark 7 We observe that, as for Theorem 3, the proof of Theorem 6 adds free parameters to the model. For every variable we modify the related coefficients and then we adjust the modifications with the parent coefficients. As in the proof of Theorem 3 we are able to use the added parameters to define proper probability distributions, that is to make the defined probability add up to one.

Remark 8 Results similar to Theorem 6 could be proved whenever the structure of the predictor sub-graph of a TAN classifier is fixed. We expound no further theorems about TAN classifiers, as, in the next section, we will prove a more general result, of which NB and TAN are special cases.

Example 3 We look at the SPODE model (see Figure 6 for structure) with the superparent node X_{sp} . We consider $X_1 \in \{0,1,2\}$, $X_2 \in \{0,1,2,3\}$ and $X_{sp} \in \{0,1\}$ with conditional probability tables as shown in Table 3. The polynomial threshold function $r(x_{sp}, x_1, x_2)$ can be computed directly as specified in Lemma 5:

$$r(x_{s}p, x_{1}, x_{2}) = (1 - x_{sp}) \ln \left(\frac{0.4}{0.8}\right) + x_{sp} \ln \left(\frac{0.6}{0.2}\right)$$

$$+ (1 - x_{sp}) \left(\frac{(1 - x_{1})(2 - x_{1})}{2} \ln \left(\frac{0.2}{0.1}\right) + x_{1}(2 - x_{1}) \ln \left(\frac{0.7}{0.1}\right) + \frac{x_{1}(x_{1} - 1)}{2} \ln \left(\frac{0.1}{0.8}\right)\right)$$

$$+ x_{sp} \left(\frac{(1 - x_{1})(2 - x_{1})}{2} \ln \left(\frac{0.7}{0.3}\right) + x_{1}(2 - x_{1}) \ln \left(\frac{0.1}{0.2}\right) + \frac{x_{1}(x_{1} - 1)}{2} \ln \left(\frac{0.2}{0.5}\right)\right)$$

$$+ (1 - x_{sp}) \left(\frac{x_{2}(2 - x_{2})(3 - x_{2})}{2} \ln \left(\frac{0.3}{0.2}\right) + \frac{x_{2}(x_{2} - 1)(x_{2} - 2)}{6} \ln \left(\frac{0.1}{0.2}\right)\right)$$

$$+ x_{sp} \left(\frac{(1 - x_{2})(2 - x_{2})(3 - x_{2})}{6} \ln \left(\frac{0.2}{0.5}\right) + \frac{x_{2}(x_{2} - 1)(3 - x_{2})}{2} \ln \left(\frac{0.5}{0.2}\right)\right).$$

We observe that some elements of the Lagrange bases do not appear in $r(x_{sp}, x_1, x_2)$ because the corresponding coefficients are zero, since the conditional probabilities given C are equal.

3.4 Bayesian Network-Augmented Naive Bayes

If the predictor sub-graph can be a generic Bayesian network, we have a Bayesian network-augmented naive Bayes (BAN) classifier. In this case the joint probability distribution is factorized as follows:

$$P(C=c)\prod_{i=1}^{n}P(X_{i}=x_{i}|C=c,\mathbf{X}_{\mathbf{pa}(i)}=\mathbf{x}_{\mathbf{pa}(i)}),$$
(13)

where $\mathbf{X}_{\mathbf{pa}(i)}$ denotes the vector of the parent variables of X_i that are not C. From now on we will write $\mathbf{pa}(i)$ for the set of indexes defining X_i 's parents that are not C and $\mathbb{M}_i = \times_{s \in \mathbf{pa}(i)} \{1, \ldots, m_s\}$ for the set of possible configurations of the parents of X_i . Applying the same arguments as in previous sections we can prove the lemma below.

Lemma 9 If f^{BAN} is the decision function induced by a BAN classifier for a binary classification problem with n categorical predictors variables $\{X_i \in \Omega_i \subset \mathbb{R}, |\Omega_i| = m_i\}_{i=1}^n$ and with probability tables without zeros entries, then there exists a polynomial of the form

$$\sum_{i=1}^{n} \sum_{j=1}^{m_i} \ell_j^{\Omega_i}(x_i) \sum_{\mathbf{k} \in \mathbb{M}_i} \beta_i(j|\mathbf{k}) \prod_{s \in \mathbf{pa}(i)} \ell_{k_s}^{\Omega_s}(x_s),$$

which sign-represents f^{BAN} , where we write $\sum_{\mathbf{k} \in \mathbb{M}_i} \beta_i(j|\mathbf{k}) \prod_{s \in \mathbf{pa}(i)} \ell_{k_s}^{\Omega_s}(x_s) = \beta_i(j)$ when a variable does not have parents that are not C, that is, $\mathbf{pa}(i) = \emptyset$.

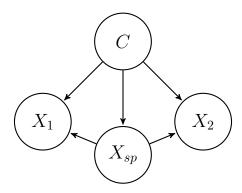


Figure 6: SPODE classifier structure, Example 3

X_{sp}	C = -1	C = +1
0	0.8	0.4
1	0.2	0.6
	•	

X_1	C = -1		C = +1	
	$X_{sp} = 0$	$X_{sp} = 1$	$X_{sp} = 0$	$X_{sp} = 1$
0	0.1	0.3	0.2	0.7
1	0.1	0.2	0.7	0.1
2	0.8	0.5	0.1	0.2

X_2	C = -1		C = +1	
	$X_{sp} = 0$	$X_{sp} = 1$	$X_{sp} = 0$	$X_{sp}=1$
0	0.5	0.5	0.5	0.2
1	0.2	0.2	0.3	0.2
2	0.1	0.2	0.1	0.5
3	0.2	0.1	0.1	0.1

Table 3: Conditional probability tables in Example 3

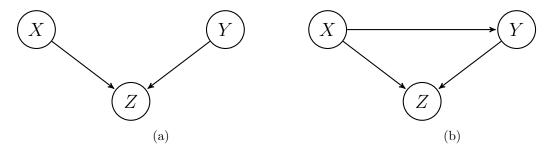


Figure 7: Graphical representation of (a) a V-structure and (b) an example which is not a V-structure

Proof Given a BAN model over predictors $X_i \in \Omega_i = \{\xi_i^1, \dots, \xi_i^{m_i}\}$, we define

$$\beta_i(j|\mathbf{k}) = \ln \left(\frac{P\left(X_i = \xi_i^j | C = +1, X_s = \xi_s^{k_s}, \, \forall s \in \mathbf{pa}(i)\right)}{P\left(X_i = \xi_i^j | C = -1, X_s = \xi_s^{k_s}, \, \forall s \in \mathbf{pa}(i)\right)} \right).$$

Using Equation (4) and taking the logarithm of Equation (13) we obtain the polynomial representation. The additional constant term due to the prior probability over the class, $\ln\left(\frac{P(C=+1)}{P(C=-1)}\right)$, could be embedded into the $\beta_i(j|\mathbf{k})$ coefficients using point 2 of Lemma 2 as in the proofs of Theorem 3 and Lemma 5.

Generally speaking, it is not always possible to prove results similar to Theorem 3 or Theorem 6 for BAN classifiers, when decision functions are completely characterized by the set of sign-representing polynomials. Like Yang and Wu (2012), we find that problems arise in the presence of V-structures (Figure 7a) in the predictor sub-graph. A V-structure appears when two nodes share the same child, but are not directly connected. In absence of V-structures we can prove the following result, which extends the previous ones.

Theorem 10 Let \mathcal{G} be a directed acyclic graph with node X_i for i = 1, ..., n, and let f be a decision function for a binary classification problem over predictor variables $X_i \in \Omega_i = \{\xi_i^1, ..., \xi_i^{m_i}\}$. Suppose that \mathcal{G} does not contain V-structures, then we have that f is sign-represented by the following polynomial

$$r(\mathbf{x}) = \sum_{i=1}^{n} \sum_{j=1}^{m_i} \ell_j^{\Omega_i}(x_i) \sum_{\mathbf{k} \in \mathbb{M}_i} \beta_i(j|\mathbf{k}) \prod_{s \in \mathbf{pa}(i)} \ell_{k_s}^{\Omega_s}(x_s),$$

if and only if f is induced by a BAN classifier whose predictor sub-graph is \mathcal{G} and with probability tables without zeros entries.

Proof We merely have to prove the *only if* because the *if* implication is precisely Lemma 9. Given a polynomial of the form

$$r(\mathbf{x}) = \sum_{i=1}^{n} \sum_{j \in \Omega_i} \ell_j^{\Omega_i}(x_i) \sum_{\mathbf{k} \in \mathbb{M}_i} \beta_i(j|\mathbf{k}) \prod_{s \in \mathbf{pa}(i)} \ell_{k_s}^{\Omega_s}(x_s),$$

we have to find a BAN classifier inducing $sgn(r(\mathbf{x}))$, whose predictor sub-graph is \mathcal{G} . We just have to define the conditional probability distribution of every variable given its parents, since the structure of the BAN is already fixed by \mathcal{G} . For every $i = 1, \ldots, n$, we observe that the sub-graph of the parents of X_i is a fully connected Bayesian network, otherwise we will have a V-structure on \mathcal{G} . For every i, we can rewrite using point 4 of Lemma 2 the ith addend on the summation,

$$\begin{split} & \sum_{j \in \Omega_i} \ell_j^{\Omega_i}(x_i) \sum_{\mathbf{k} \in \mathbb{M}_i} \beta_i(j|\mathbf{k}) \prod_{s \in \mathbf{pa}(\mathbf{i})} \ell_{k_s}^{\Omega_s}(x_s) + \sum_{\mathbf{k} \in \mathbb{M}_i} \alpha_i(\mathbf{k}) \prod_{s \in \mathbf{pa}(i)} \ell_{k_s}^{\Omega_s}(x_s) - \sum_{\mathbf{k} \in \mathbb{M}_i} \alpha_i(\mathbf{k}) \prod_{s \in \mathbf{pa}(i)} \ell_{k_s}^{\Omega_s}(x_s) \\ &= \sum_{j \in \Omega_i} \ell_j^{\Omega_i}(x_i) \sum_{\mathbf{k} \in \mathbb{M}_i} \left(\beta_i(j|\mathbf{k}) + \alpha_i(\mathbf{k})\right) \prod_{s \in \mathbf{pa}(i)} \ell_{k_s}^{\Omega_s}(x_s) - \sum_{\mathbf{k} \in \mathbb{M}_i} \alpha_i(\mathbf{k}) \prod_{s \in \mathbf{pa}(i)} \ell_{k_s}^{\Omega_s}(x_s). \end{split}$$

Using the free parameters $\alpha_i(\mathbf{k})$, it is possible to find for every \mathbf{k} , $p_i(j|\mathbf{k}, +1)$ and $p_i(j|\mathbf{k}, -1) \in (0, 1)$ such that

$$\sum_{j=1}^{m_i} p_i(j|\mathbf{k}, +1) = \sum_{j=1}^{m_i} p_i(j|\mathbf{k}, -1) = 1$$
$$\beta_i(j|\mathbf{k}) + \alpha_i(\mathbf{k}) = \ln \frac{p_i(j|\mathbf{k}, +1)}{p_i(j|\mathbf{k}, -1)}.$$

To avoid changing the polynomial $r(\mathbf{x})$, we have to subtract

$$\sum_{\mathbf{k} \in \mathbb{M}_i} \alpha_i(\mathbf{k}) \prod_{s \in \mathbf{pa}(i)} \ell_{k_s}^{\Omega_s}(x_s)$$

from another addend on the summation. Because the parents of X_i are fully connected, we have that among the other addends of $r(\mathbf{x})$, apart from the *i*th, there is one product that contains $\prod_{s \in \mathbf{pa}(i)} \ell_{k_s}^{\Omega_s}(x_s)$ and so we just subtract $\alpha_i(\mathbf{k})$ from the related coefficient. Iterating the above procedure for all the nodes of the graph \mathcal{G} , we are able to build a probability distribution over X_1, X_2, \ldots, X_n, C that satisfies the Bayesian network structure given by \mathcal{G} . More precisely, setting

$$P\left(X_i = \xi_i^j | C = c, X_s = \xi_s^{k_s}, \forall s \in \mathbf{pa}(i)\right) = p_i(j|\mathbf{k}, c),$$

we obtain the target BAN model.

We observe that the meaning of the representation in Theorem 10 is intuitive. If, as usual, we denote by $\mathbf{pa}(i)$ the function, dependent on \mathcal{G} , that maps each variable X_i to the set of its parents, we have that a new instance $\mathbf{x} = (\xi_1^{j_1}, \dots, \xi_1^{j_n})$ of the predictors will be classified as C = +1 if and only if

$$r(\mathbf{x}) = \sum_{i=1}^{n} \sum_{j=1}^{m_i} \ell_j^{\Omega_i}(\xi_i^{j_i}) \sum_{\mathbf{k} \in \mathbb{M}_i} \beta_i(j|\mathbf{k}) \prod_{s \in \mathbf{pa}(i)} \ell_{k_s}^{\Omega_s}(\xi_s^{j_s})$$

$$= \sum_{i=1}^{n} \ell_{j_i}^{\Omega_i}(\xi_i^{j_i}) \beta_i(j_i|\{j_s\}_{s \in \mathbf{pa}(i)}) \prod_{s \in \mathbf{pa}(i)} \ell_{j_s}^{\Omega_s}(\xi_s^{j_s}) = \sum_{i=1}^{n} \beta_i(j_i|\{j_s\}_{s \in \mathbf{pa}(i)}) \ge 0.$$

In other words, every variable X_i , together with its parents $\mathbf{pa}(i)$, expresses a degree (positive or negative) $\beta_i(j_i|\{j_s\}_{s\in\mathbf{pa}(i)})$ on \mathbf{x} , based only on the values of the *i*-th variable, $\xi_i^{k_i}$ and its parent values, $\{\xi_s^{k_s} \ \forall s \in \mathbf{pa}(i)\}$. The degrees are summed, and a decision is taken based on the result. The degree expressed by each *coalition* child-parents in the Bayesian network classifier is the logarithm of the ratio between the two probabilities obtained conditioned on the values of the class C,

$$\beta_i(j_i|\{j_s\}_{s\in\mathbf{pa}(i)}) = \ln \frac{P(X_i = \xi_i^{j_i}|X_s(i) = \xi_s^{j_s}, \, \forall s \in \mathbf{pa}(i), C = +1)}{P(X_i = \xi_i^{j_i}|X_s(i) = \xi_s^{j_s}, \, \forall s \in \mathbf{pa}(i), C = -1)}.$$

3.5 Full Bayesian Network

When the predictor sub-graph is a fully connected Bayesian network (Figure 8), that is, a directed acyclic graph with the maximum number of arcs, we have a fully connected Bayesian network classifier (FBN). A FBN can represent any joint probability distribution over (C, X_1, \ldots, X_n) and so it is a classifier able to induce any decision function over $\Omega = \times_{i=1}^n \Omega_i$ whatsoever. We have that the product of the Lagrange bases, $\prod_{i=1}^n \ell_{k_i}^{\Omega_i}(x_i)$, interpolates the Iverson bracket over all the predictors, that is,

$$\prod_{i=1}^{n} \ell_{k_i}^{\Omega_i}(x_i) = [x_i = \xi_i^{k_i}, \, \forall i = 1, \dots, n].$$

And so the following lemma holds.

Lemma 11 If Φ is a classifier for a binary class problem with n categorical predictor variables X_1, \ldots, X_n such that $X_i \in \Omega_i = \{\xi_i^1, \ldots, \xi_i^{m_i}\} \subset \mathbb{R}, |\Omega_i| = m_i$, then the associated decision function, f^{Φ} , is sign-represented by a polynomial of the form

$$\sum_{\mathbf{k} \in \mathbb{M}} \gamma_{\mathbf{k}} \prod_{i=1}^{n} \ell_{k_i}^{\Omega_i}(x_i),$$

where $\mathbb{M} = \times_{i=1}^n \{1, \dots, m_i\}.$

We observe that the coefficients $\gamma_{\mathbf{k}}$ in Lemma 11 are the values of the polynomial at point $(\xi_1^{k_1}, \xi_2^{k_2}, \dots, \xi_n^{k_n})$, and so $f^{\Phi}(\xi_1^{k_1}, \xi_2^{k_2}, \dots, \xi_n^{k_n}) = sgn(\gamma_{\mathbf{k}})$. Roughly speaking, a new instance $(\xi_1^{k_1}, \xi_2^{k_2}, \dots, \xi_n^{k_n})$ will be classified as C = +1 if and only if $\gamma_{\mathbf{k}} > 0$. Moreover the set

$$\mathcal{P}^{FBN} = \left\{ \sum_{\mathbf{k} \in \mathbb{M}} \gamma_{\mathbf{k}} \prod_{i=1}^{n} \ell_{k_i}^{\Omega_i}(x_i) \text{ s.t. } \gamma_{\mathbf{k}} \in \mathbb{R} \right\}$$

of polynomials, which could sign-represent every classifier, is a space of dimension $M = |\mathbb{M}| = \prod_{i=1}^{n} m_i$. From now on we will write

$$\delta_{\mathbf{k}}(\mathbf{x}) = \prod_{i=1}^{n} \ell_{k_i}^{\Omega_i}(x_i), \tag{14}$$

for the **k**-th element of the canonical basis of \mathcal{P}^{FBN} . We call $\{\delta_{\mathbf{k}}\}_{\mathbf{k}\in\Omega}$ the canonical basis because the sign of the coefficients with respect to this basis is the value of the sign-represented decision function. Lemma 11 states that $sgn(\mathcal{P}^{FBN}) = \{-1,1\}^{\Omega}$.

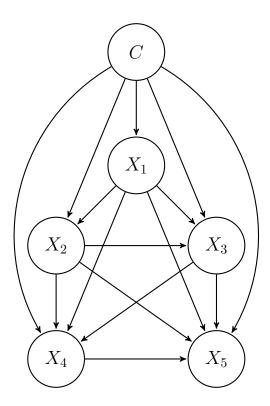


Figure 8: FBN classifier structure with five predictor variables

4. Expressive Power of Bayesian Network Classifiers

So far, we have seen how to build polynomial threshold functions that sign-represent decision functions induced by Bayesian network classifiers. We use now the resulting representation to bound the number of decision functions representable by Bayesian network classifiers. As observed, Lemma 11 says that $sgn(\mathcal{P}^{FBN}) = \{-1,1\}^{\Omega}$. We now study NB, SPODE and BAN through the families of associated polynomial threshold functions. Moreover, we embed those families in \mathcal{P}^{FBN} . For predictor variables $X_i \in \Omega_i = \{\xi_i^1, \dots, \xi_i^{m_i}\}, i = 1, \dots, n$, for every $sp \in \{1, \dots, n\}$ and a directed acyclic graph \mathcal{G} without V-structures we define

$$\mathcal{P}^{NB} = \left\{ r(\mathbf{x}) = \sum_{i=1}^{n} \left(\sum_{j=1}^{m_i} \alpha_i(j) \ell_j^{\Omega_i}(x_i) \right) \text{ s.t. } \alpha_i(j) \in \mathbb{R} \right\},$$
 (15)

$$\mathcal{P}_{sp}^{SPODE} = \left\{ r(\mathbf{x}) = \sum_{i \neq sp} \sum_{j=1}^{m_i} \sum_{k=1}^{m_{sp}} \beta_i(j|k) \ell_k^{\Omega_{sp}}(x_{sp}) \ell_j^{\Omega_i}(x_i) \text{ s.t. } \beta_i(j|k) \in \mathbb{R} \right\},$$
(16)

$$\mathcal{P}_{\mathcal{G}}^{BAN} = \left\{ r(\mathbf{x}) = \sum_{i=1}^{n} \sum_{j=1}^{m_i} \ell_j^{\Omega_i}(x_i) \sum_{\mathbf{k} \in \mathbb{M}_i} \beta_i(j|\mathbf{k}) \prod_{s \in \mathbf{pa}(i)} \ell_{k_s}^{\Omega_s}(x_s) \text{ s.t. } \beta_i(j|\mathbf{k}) \in \mathbb{R} \right\}, \quad (17)$$

where $\mathbf{pa}(i)$ is a function that maps every i into the set of parents of X_i in the directed acyclic graph \mathcal{G} , and $\mathbb{M}_i = \times_{s \in \mathbf{pa}(i)} \{1, \dots, m_s\}$. The families \mathcal{P}^{NB} , \mathcal{P}^{SPODE}_{sp} and $\mathcal{P}^{BAN}_{\mathcal{G}}$ are the sets

of polynomials sign-representing the decision functions induced by naive Bayes classifier, SPODE classifier and BAN classifier, respectively. Hence $sgn(\mathcal{P}^{NB})$, $sgn(\mathcal{P}^{SPODE}_{sp})$ and $sgn(\mathcal{P}^{BAN}_{\mathcal{G}})$ are the sets of decision functions induced by naive Bayes, SPODE and BAN classifiers, respectively. Obviously, we have that

$$\mathcal{P}^{NB} \subset \mathcal{P}_{\mathcal{G}}^{BAN} \subset \mathcal{P}^{FBN}$$

and

$$sgn(\mathcal{P}^{NB}) \subset sgn(\mathcal{P}_{\mathcal{G}}^{BAN}) \subset sgn(\mathcal{P}^{FBN}) = \{-1, +1\}^{\Omega}.$$

We can prove that the above sets are indeed subspaces of \mathcal{P}^{FBN} and we can compute their dimensions.

Lemma 12 \mathcal{P}^{NB} is a subspace of \mathcal{P}^{FBN} of dimension $\sum_{i=1}^{n} m_i - n + 1$.

Proof Obviously $\mathcal{P}^{NB} = \left\{ p(\mathbf{x}) = \sum_{i=1}^{n} \left(\sum_{j=1}^{m_i} \alpha_i(j) \ell_j^{\Omega_i}(x_i) \right), \alpha_i(j) \in \mathbb{R} \right\}$ is a subspace of \mathcal{P}^{FBN} . The union of the Lagrange bases over different variables is not a basis, because for each $i = 1, \ldots, n$ we have that

$$1 = \sum_{i=1}^{m_i} \ell_j^{\Omega_i}(x_i) \text{ for every } x_i \in \mathbb{R}.$$

So for every i, we can define

$$\mathcal{B}_i = \left\{ \bigcup_{j=2}^{m_i} \{ l_j^{\Omega_i}(x_i) \} \right\} \cup \{e_0\},$$

where e_0 is the polynomial constant 1, and we find that \mathcal{B}_i is a basis of polynomials in x_i of degree $|\Omega_i| - 1 = m_i - 1$, equivalent to the Lagrange basis over Ω_i . Then, we have that

$$\mathcal{B} = \bigcup_{i=1}^{n} \mathcal{B}_i = \bigcup_{i=1}^{n} \bigcup_{j=2}^{m_i} \left\{ l_j^{\Omega_i}(x_i) \right\} \cup \{e_0\}$$

generates the subspace \mathcal{P}^{NB} . We prove that \mathcal{B} is in fact a basis of \mathcal{P}^{NB} . We have to prove that the elements of \mathcal{B} are linearly independent. We consider

$$p(x_1, x_2, \dots, x_n) = \sum_{i=1}^n \sum_{j=2}^{m_i} \alpha_i(j) \ell_j^{\Omega_i}(x_i) + \alpha_0 e_0 = 0, \, \forall (x_1, x_2, \dots, x_n) \in \mathbb{R}^n.$$

If, as usual, $\Omega_i = \{\xi_i^1, \dots, \xi_i^{m_i}\}$, let us consider $p(x_1, \dots, x_n)$ evaluated in $(\xi_1^1, \xi_2^1, \dots, \xi_n^1)$,

$$0 = p(\xi_1^1, \xi_2^1, \dots, \xi_n^1) = \sum_{i=1}^n \sum_{j=2}^{m_i} \alpha_i(j) \ell_j^{\Omega_i}(\xi_i^1) + \alpha_0 e_0 = \alpha_0,$$

since $\ell_j^{\Omega_i}(\xi_i^1) = 0$ for every $j \neq 1$. And so $\alpha_0 = 0$. We now evaluate $p(\cdot)$ over $(\xi_1^j, \xi_2^1, \dots, \xi_n^1)$ and we have that, for every $j = 2, \dots, m_i$,

$$0 = p(\xi_1^j, \xi_2^1, \dots, \xi_n^1) = \alpha_1(j),$$

since $\ell_j^{\Omega_1}(\xi_1^j) = 1$ for every $j = 2, ..., m_1$. We repeat the above argument for every variable x_i , i = 1, ..., n and we obtain $\alpha_i(j) = 0$ for every i = 1, ..., n and every $j = 2, ..., m_i$. We have proved that the elements of \mathcal{B} generate \mathcal{P}^{NB} and are linearly independent, so they form a basis of \mathcal{P}^{NB} . Consequently we obtain

$$\dim(\mathcal{P}^{NB}) = |\mathcal{B}| = \sum_{i=1}^{n} m_i - n + 1.$$

Analogously we can prove, in the general case,

Lemma 13 For every Bayesian network classifier without V-structures in the predictor sub-graph \mathcal{G} , the set $\mathcal{P}_{\mathcal{G}}^{BAN}$ is a subspace of \mathcal{P}^{FBN} of dimension

$$\sum_{i=1}^{n} \left((m_i - 1) \prod_{s \in \mathbf{pa}(i)} m_s \right) + 1.$$

And, in the particular case of SPODE, we have,

Lemma 14 For every sp = 1, ..., n, the set \mathcal{P}_{sp}^{SPODE} is a subspace of \mathcal{P}^{FBN} of dimension $m_{sp} \left(1 - n + \sum_{i \neq sp} m_i\right)$.

We now consider the space \mathcal{P}^{FBN} with respect to the canonical basis given by Equation (14). With respect to this coordinate system we have that each orthant represents a decision function. We know that the number of orthants of an M-dimensional space is 2^M , the number of decision functions over a set of cardinality M. Since we now have a bijection between orthants in \mathcal{P}^{FBN} and decision functions over Ω , in order to compute how many decision functions are representable by a class of Bayesian network classifier (NB, SPODE or BAN) we merely have to count the number of orthants in \mathcal{P}^{FBN} intersected by the corresponding subspaces $(\mathcal{P}^{NB}, \mathcal{P}^{SPODE}_{sp}, \mathcal{P}^{BAN}_{g})$.

Theorem 15 (Flatto, 1970) A d-dimensional subspace in an M-dimensional space intersects at most $C(M,d) = 2\sum_{k=0}^{d-1} {M-1 \choose k}$ orthants with equality if and only if it is in general position.

Definition 16 A d-dimensional subspace V of \mathbb{R}^M is in general position if the M subspaces $V \cap H_i$, where $H_i = \{\mathbf{x} \in \mathbb{R}^n \text{ s.t. } x_i = 0\}$ are hyperplanes of V in general position, that is, all the intersections of d of such hyperplanes are the zero vector. Precisely, for all $J \subset \{1, \ldots, M\}$ such that |J| = d we have that $\bigcap_{i \in J} (V \cap H_i) = \mathbf{0}$.

Applying Theorem 15 to our case, we find that the space \mathcal{P}^{FBN} is minimal in the following sense.

Corollary 17 If V is a d-dimensional subspace of \mathcal{P}^{FBN} , then $|sgn(V)| \leq C(M,d)$, where $M = dim(\mathcal{P}^{FBN})$ and equality holds if and only if V is in general position with respect to the canonical basis of \mathcal{P}^{FBN} .

As a first result of Corollary 17 we have that the space \mathcal{P}^{FBN} is the *smallest* vector space of polynomials in x_1, \ldots, x_n that sign-represents every decision function over Ω , that is, there is not a space V of polynomials in x_1, \ldots, x_n with degrees in each variable x_i that are less or equal than $m_i - 1$ such that $sgn(V) = \{-1, +1\}^{\Omega}$ and $dim(V) < dim(\mathcal{P}^{FBN})$. This justifies the choice of \mathcal{P}^{FBN} as the space to study the polynomial families defined in Equations (15), (16) and (17). Next, we can use Corollary 17 combined with Lemma 13 to upper bound the number of decision functions that are sign-representable by BAN classifiers with a fixed predictor sub-graph \mathcal{G} not containing V-structures.

Corollary 18 Consider a BAN classifier over predictor variables $X_i \in \Omega_i$, $|\Omega_i| = m_i$ for every i = 1, ..., n. Moreover suppose that the predictor sub-graph \mathcal{G} does not contain V-structures. Then we have

$$2^{d} \le |sgn(\mathcal{P}_{\mathcal{G}}^{BAN})| \le C(M, d) = 2\sum_{k=0}^{d-1} {M-1 \choose k},$$

where
$$d = \sum_{i=1}^{n} ((m_i - 1) \prod_{s \in \mathbf{pa}(i)} m_s) + 1$$
 and $M = \prod_{i=1}^{n} m_i$.

Peot (1996) observed that naive Bayes could only represent a fraction of dichotomies (binary decision) on binary predictors, and that this fraction goes to zero as the number of predictors increase, we extend this observation to BAN classifier without V-structures as follows.

Corollary 19 We consider, for every $n \in \mathbb{N}$, classification problems with predictors $X_i \in \Omega_i \subset \mathbb{R}$, $|\Omega_i| = m_i$ for i = 1, ..., n. For every n, let \mathcal{G}_n be a directed acyclic graph over the predictor variables, not containing V-structures. Suppose moreover that if $\mathbf{pa}_n(i)$ are the functions that map every X_i into the set of parents in the graph \mathcal{G}_n ,

$$|\mathbf{pa}_n(i)| \le K \quad \forall n \in \mathbb{N} \text{ and } i \in \{1, \dots, n\},$$

then we have that

$$\lim_{n\to\infty}\frac{\left|sgn\left(P_{\mathcal{G}_n}^{BAN}\right)\right|}{\left|\{-1,+1\}^{\Omega(n)}\right|}=\lim_{n\to\infty}\frac{\left|sgn\left(P_{\mathcal{G}_n}^{BAN}\right)\right|}{2^{|\Omega(n)|}}=0,$$

where $\Omega(n) = \times_{i=1}^{n} \Omega_i$. In other words, the fraction of decision functions representable by BAN classifiers, with a fixed maximum number of parents for each variable, becomes vanishingly small by increasing the number of predictors.

Proof For every $n \in \mathbb{N}$, we apply Corollary 18 and we obtain

$$\left|sgn\left(\mathcal{P}_{\mathcal{G}_n}^{BAN}\right)\right| \le C\left(M(n), d(n)\right) = 2\sum_{k=0}^{d(n)-1} \binom{M(n)-1}{k},$$

where $d(n) = \sum_{i=1}^{n} \left((m_i - 1) \prod_{s \in \mathbf{pa}(i)} m_s \right) + 1$ and $M(n) = |\Omega(n)| = \prod_{i=1}^{n} m_i$. We observe now that, as $n \to \infty$,

$$\frac{d(n)}{M(n)} \to 0$$

and thus,

$$\frac{C(M(n), d(n))}{2^{M(n)}} \to 0,$$

which proves the statement.

5. Conclusions

In this paper we have shown how to build polynomial threshold functions related to Bayesian network classifiers. Our results reveal connections between the algebraic structure of the decision functions induced by BN classifiers and the topology of the structure of the predictor sub-graph. In absence of V-structures in the predictor sub-graph we have also proved that the specific polynomial representation fully characterized the type of Bayesian network classifier. By representing classifiers by polynomial threshold functions, we can obtain bounds on the number of decision functions which can be induced by Bayesian network classifiers with a given structure. The bounding does not hold in presence of V-structures in the predictor sub-graph. Strong characterizations of induced decision functions cannot be proven due to the conditional independence of V-structure. Moreover we observe that the obtained polynomial representation permits to easily prove the results of Ling and Zhang (2002) for BAN classifiers without V-structures.

The bounds points to the fact, already conjectured by Peot (1996) for naive Bayes, that if we fix the maximum number of parents in a Bayesian network classifier, the type of classifier considered is not *scalable*, in other words, more complex classifiers are expected to perform better when dealing with a large number of predictor variables.

Moreover, the resulting bounds for the number of decision functions representable are strictly upper bounds since the subspaces generated by the different Bayesian networks considered are not in general position. What happens in the case of subspaces not in general position? Clearly we have to define some other property to characterize the *position* of a subspace with respect to orthants in some given basis and try to count the number of such intersected orthants. With similar geometric results we will be able to precisely count the number of decision functions representable by a given Bayesian network classifier, and we will be able to compute the gain in expressivity from simple to more complicated Bayesian network classifiers.

Acknowledgments

The authors thank the anonymous reviewers for their constructive comments and corrections. This research has been partially supported by the Spanish Ministry of Economy and Competitiveness through Cajal Blue Brain (C080020-09) and TIN2013-41592-P projects and by the Madrid Regional government through S2013/ICE-2845-CASI-CAM-CM project.

References

- Milton Abramowitz and Irene A. Stegun. Handbook of Mathematical Functions: With Formulas, Graphs, and Mathematical Tables. Applied Mathematics Series. Dover Publications, 1964.
- Concha Bielza and Pedro Larrañaga. Discrete Bayesian network classifiers: A survey. *ACM Comput. Surv.*, 47(1):5:1–5:43, 2014.
- Pedro Domingos and Michael Pazzani. On the optimality of the simple Bayesian classifier under zero-one loss. *Machine Learning*, 29(2-3):103–130, 1997.
- Leopold Flatto. A new proof of the transposition theorem. Proceedings of the American Mathematical Society, 24(1):29–31, 1970.
- Nir Friedman, Dan Geiger, and Moises Goldszmidt. Bayesian network classifiers. *Machine Learning*, 29(2-3):131–163, 1997.
- Mark Hall. A decision tree-based attribute weighting filter for naive Bayes. In Max Bramer, Frans Coenen, and Andrew Tuson, editors, *Research and Development in Intelligent Systems XXIII*, pages 59–70. Springer London, 2007.
- Kenneth E. Iverson. A Programming Language. John Wiley & Sons, Inc., New York, 1962.
- Manfred Jaeger. Probabilistic classifiers and the concepts they recognize. In Tom Fawcett and Nina Mishra, editors, *Proceedings of the Twentieth International Conference on Machine Learning (ICML-03)*, pages 266–273. AAAI Press, 2003.
- Harold Jeffreys and Bertha Jeffreys. *Methods of Mathematical Physics*. Cambridge Mathematical Library. Cambridge University Press, 1999.
- Eamonn J. Keogh and Michael J. Pazzani. Learning the structure of augmented Bayesian classifiers. *International Journal on Artificial Intelligence Tools*, 11(04):587–601, 2002.
- Charles X. Ling and Huajie Zhang. The representational power of discrete Bayesian networks. *Journal of Machine Learning Research*, 3:709–721, 2002.
- Marvin Minsky. Steps toward artificial intelligence. In *Computers and Thought*, pages 406–450. McGraw-Hill, 1961.
- Atsuyoshi Nakamura, Michael Schmitt, Niels Schmitt, and Hans Ulrich Simon. Inner product spaces for Bayesian networks. *Journal of Machine Learning Research*, 6:1383–1403, 2005.
- Ryan O'Donnell and Rocco A. Servedio. New degree bounds for polynomial threshold functions. *Combinatorica*, 30(3):327–358, 2010.
- Judea Pearl. Probabilistic Reasoning in Intelligent Systems: Networks of Plausible Inference.

 Morgan Kaufmann Publishers Inc., 1988.

- Mark A. Peot. Geometric implications of the naive Bayes assumption. In *Proceedings of the Twelfth International Conference on Uncertainty in Artificial Intelligence*, UAI'96, pages 414–419, San Francisco, 1996. Morgan Kaufmann Publishers Inc.
- Giovanni Pistone, Eva Riccomagno, and Henry P. Wynn. Gröbner bases and factorisation in discrete probability and Bayes. *Statistics and Computing*, 11(1):37–46, 2001.
- Vladimir N. Vapnik and Alexy Chervonenkis. On the uniform convergence of relative frequencies of events to their probabilities. *Theory of Probability and Its Applications*, 16 (2):264–280, 1971.
- Chi Wang and A.C. Williams. The threshold order of a Boolean function. *Discrete Applied Mathematics*, 31(1):51–69, 1991.
- Geoffrey I. Webb and Michael J. Pazzani. Adjusted probability naive Bayesian induction. In *Proceedings of the Eleventh Australian Joint Conference on Artificial Intelligence*, pages 285–295. Springer-Verlag, 1998.
- Youlong Yang and Yan Wu. On the properties of concept classes induced by multivalued Bayesian networks. *Information Sciences*, 184(1):155–165, 2012.
- Nayyar A. Zaidi, Jesus Cerquides, Mark J. Carman, and Geoffrey I. Webb. Alleviating naive Bayes attribute independence assumption by attribute weighting. *Journal of Machine Learning Research*, 14:1947–1988, 2013.